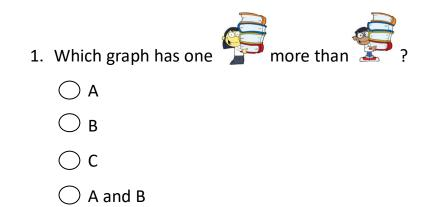
Look at the graphs and answer the questions.



2. Which graph has two girls and two boys?

 \bigcirc A

Ов

 $\bigcirc c$

 \bigcirc A and B


- 3. Which graph has the same amount?
 - A and C

 \bigcirc B and A

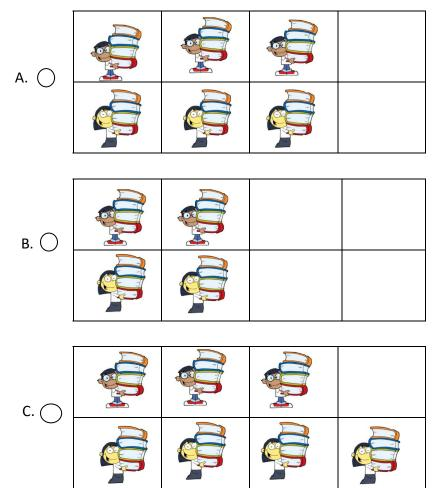
 \bigcirc C and B

 \bigcirc A and B

Look at the picture and analyze the graphs below.



Fill in the circle of the graph that shows the number of boys and gilrs.



©The Learning Patio